

# **Reading Shoulder Unit**



# www.readingshoulderunit.com

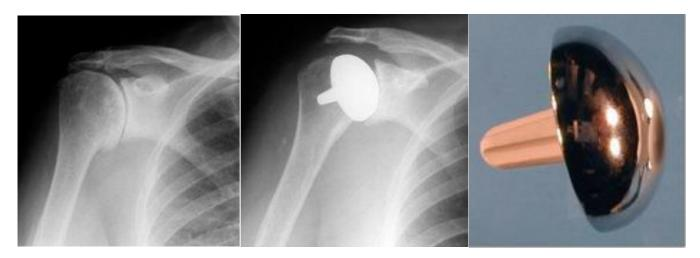
### Total Shoulder Replacement

# Copeland Surface Replacement Arthroplasty

The shoulder is a ball and socket joint with a large range of movement. The joint sometimes needs replacing. This is usually when severe arthritis affects the joint surfaces and the shoulder becomes painful and difficult to move.

#### **The Operation**

The main reason for this operation is to reduce the pain in your shoulder. The operation replaces the damaged surface of the ball of the joint (see pictures). This shoulder replacement called "the Copeland Shoulder" was developed at the Reading Shoulder Unit. Occasionally a different type of replacement may be used this may be a stemmed prosthesis. The doctors will discuss your individual surgery after the operation.



#### **General Advice**

You will usually be in hospital for about 2-3 days after your operation. Following your surgery you will be in a sling. This is for comfort only and you may take it off as you wish. A physiotherapist will see you in hospital to give you advice about using your arm and exercises. Outpatient physiotherapy will be arranged when you are discharged. Your arm will be painful at first and in the first three to four weeks you will be quite one handed which will significantly affect your daily activities. As your pain improves so will the amount you can use your arm. Driving and most light activities are usually possible four to six weeks after the surgery. However the strength in your arm will take longer to improve, and will be dependent on the amount of pain and stiffness you had prior to the surgery. A doctor or physiotherapist will discuss this with you.



#### **Risks and Complications**

As with all surgery there is a risk of some complications. These are rare, but you should be aware of them before your operation.

They include:

- Complications relating to the anesthetics
- Infection
- Dislocation
- Bleeding
- Failure to achieve successful result
- Fracture of the arm bone or the acromion
- Unwanted prolonged pain and/or stiffness
- Damage to the nerves or blood vessels around the shoulder.
- Loosening and Wear
- Implant failure
- A need to redo the surgery / Need for revision

If you require further information please discuss with the doctors either in clinic or on admission.

#### What to expect

Following your operation you will have a scar approximately 3 inches long on the front of your shoulder. Your arm will be supported in a sling and a physiotherapist will teach you how to take it on and off to do your exercises. You will be in hospital for about 2-3 days.

#### **General guidelines**

#### Pain:

A nerve block is usually used during the operation which means that immediately after the operation the shoulder and arm may feel numb. This may last a few hours. After this your shoulder will be painful and this may last a few weeks. You will be given painkillers to help this whilst in hospital. These should be continued after you are discharged home.

#### Wearing a Sling:

You will return from theatre wearing a sling. This is used for the first 3 weeks following your operation. It is important that you remove the sling to exercise. You can stop wearing the sling as soon as you feel comfortable.

#### The Wound:

Keep the wound dry until it is healed. This normally takes 10 to 14 days. Your stitch is dissolvable and needs only to be trimmed at your clinic visit.

#### Driving:

This is usually possible after about three weeks, but will be dependant on your recovery.

#### **Returning to work**:

This is dependent upon your occupation. Light activities which involve using your arm in front of your body may be resumed after about three weeks, but if your job involves heavy lifting you will be off work for up to three months.



#### Leisure activities:

Gentle swimming and exercises in water can begin at 4 to 6 weeks, Golf at 6 weeks.

#### Follow up appointments:

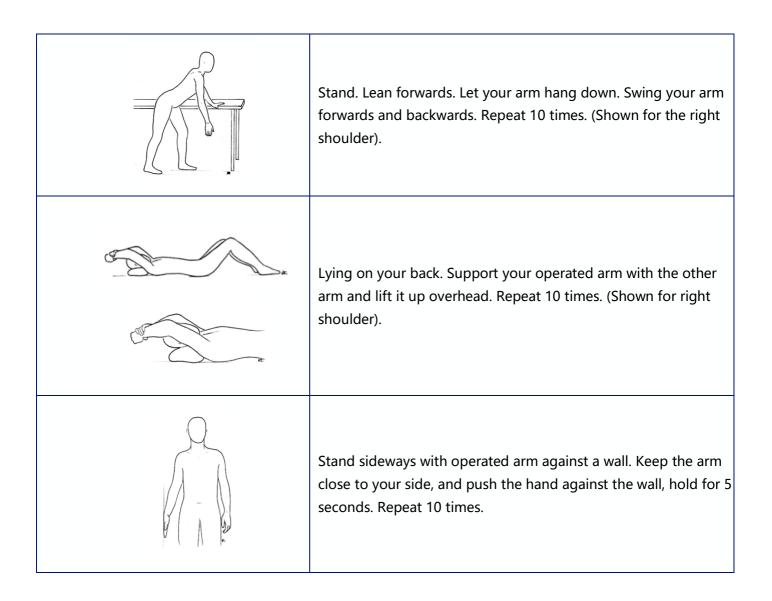
You will have an appointment to see the doctor/specialist physiotherapist three weeks after your operation.

#### **Progress:**

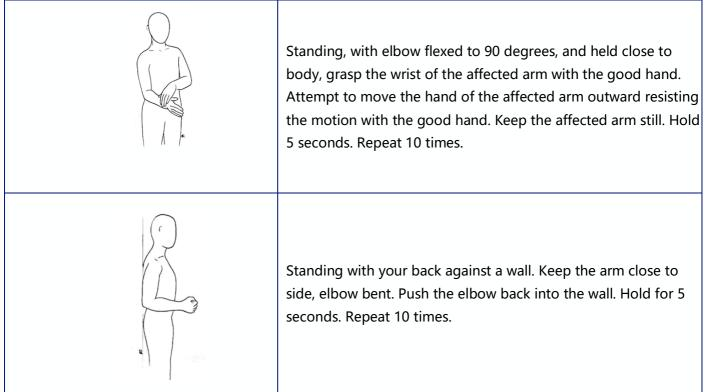
This is variable and dependent on the amount of movement and the strength of your muscles prior to surgery. Following discharge your pain will slowly decrease and you will become more confident. You will be able to use your arm in front of you for light activities. After six weeks your strength will start to improve.

#### **Exercises:**

You will start exercises on the first day after your operation. A physiotherapist will see you to teach you these and progress them. Outpatient physiotherapy will be arranged for when you are discharged.







#### **Appointments:**



#### **Private:**

#### Professor Ofer Levy, MD MCh(Orth) FRCS

Secretary: Cherie Emmitt

Telephone:07367 582777Fax:0118 902 8138

e-mail: cherie@readingshoulderunit.com

#### **Reading Shoulder & Elbow Centre**

**The Berkshire Independent Hospital** Swallows Croft, Wensley Road, Reading, RG1 6UZ

e-mail: info@readingshoulderunit.com

#### Mr Giuseppe Sforza, MD MCh(Orth)

Secretary: Tania Sandham

Telephone:07488 384479Fax:0118 902 8138

e-mail: tania@readingshoulderunit.com

#### **Reading Shoulder & Elbow Centre**

**Spire Dunedin Hospital** Bath Road, Reading, RG1 6UZ

**Professor Ofer Levy, MD MCh(Orth) FRCS** Secretary: Cherie Emmitt Telephone: 07367 582777 e-mail: cherie@readingshoulderunit.com

*Mr Giuseppe Sforza, MD MCh(Orth)* Secretary: Tania Sandham Telephone: 07488 384479 e-mail: tania@readingshoulderunit.com

#### NHS:

Reading Shoulder & Elbow Centre NHS Choose & Book -

**The Berkshire Independent Hospital** Swallows Croft, Wensley Road, Reading, RG1 6UZ

Secretaries telephone:	0118 902 8116
	0118 902 8109
Fax:	0118 902 8138
e-mail: NHS@readingshoulderunit.com	

# Reading Shoulder & Elbow Centre NHS Choose & Book -

**Spire Dunedin Hospital** Bath Road, Reading, RG1 6NS

Secretary: Tania Sandham Telephone: 07488 384479 e-mail: tania@readingshoulderunit.com

## For patients' experiences see website:

http://www.readingshoulderunit.com/patient-informaion/feedback

#### **Industry Relationships**

Reading Shoulder Unit surgeons and scientists may collaborate with the pharmaceutical or medical device industries to help develop medical breakthroughs or provide medical expertise or education. Reading Shoulder Unit strives to make scientific advances that will benefit patient care and support outside relationships that promise public benefit. In order for the discoveries of Reading Shoulder Unit surgeons' and scientists' laboratories and investigations to benefit the public, these discoveries must be commercialised in partnership with industry. As experts in their fields, Reading Shoulder Unit surgeons and scientists are often sought after by industry to consult, provide expertise and education. To assure professional and commercial integrity in such matters, Reading Shoulder Unit maintains a program that reviews these collaborations and, when appropriate, puts measures in place to minimise bias that may result from ties to industry. In publicly disclosing this information, the Reading Shoulder Unit tries to provide information as accurately as possible about its surgeons' and scientists' connections with industry.

